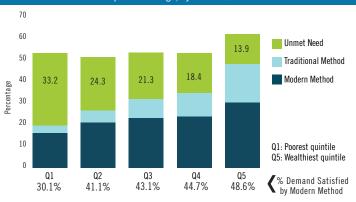


KEY FAMILY PLANNING INDICATORS

Select Family Planning Indicators Across Recent Surveys (Married and All Women, Age 15-49)						
	PMA2014/ Lagos-R1		PMA2015/ Lagos-R2		PMA2016/ Lagos-R3	
	AII	Married	All	Married	All	Married
Contraceptive Prevalence Rate (CPR) (%)						
All Methods CPR	17.8	20.7	27.8	34.6	26.4	32.5
Modern Methods mCPR	16.5	19.3	21.0	26.4	19.7	22.9
Long Acting CPR	1.4	1.8	3.9	5.9	2.6	3.9
Total Unmet Need	19.3	26.9	17.8	23.7	15.6	21.5
For Limiting	6.5	10.1	7.9	11.3	5.6	8.8
For Spacing	12.8	16.7	9.9	12.4	10.0	12.7
Total Demand	37.1	47.6	45.6	58.3	42.0	54.0
Demand Satisfied by Modern Method	44.5	40.5	46.1	45.2	46.8	42.5

Fertility Indicators	s (All Women)		
	PMA2014 Round 1	PMA2015 Round 2	PMA2016 Round 3
Recent Births Unintended (%)	26.5	27.5	23.1
Wanted Later	13.4	14.1	15.7
Wanted No More	13.1	13.4	7.5

Current Use and Unmet Need Among Married Women of Reproductive Age, by Wealth Quintile



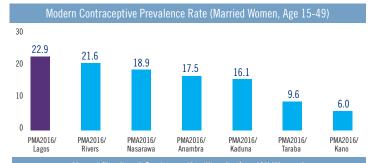


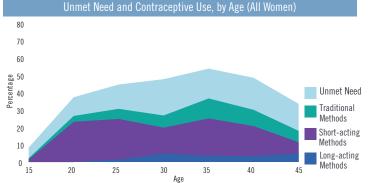


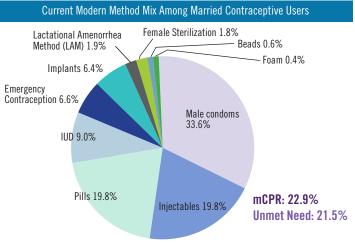
PMA2016/LAGOS-R3 PERFORMANCE MONITORING & ACCOUNTABILITY 2020

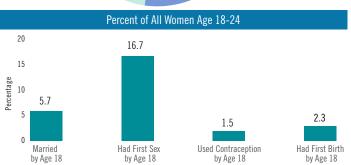
PMA2020 uses innovative mobile technology to support low cost, rapid-turnaround surveys to monitor key indicators for family planning. The project is implemented by local university and research organizations in 10 countries, deploying a cadre of female resident enumerators trained in mobile-assisted data collection. PMA2020/Nigeria was carried out in Lagos and Kaduna states in 2014 and 2015, and in seven states in 2016 for round 3 (Anambra, Kaduna, Kano, Lagos, Nasarawa, Rivers and Taraba). PMA2020/Nigeria is led by the Centre for Research, Evaluation Resources and Development (CRERD) and Bayero University Kano (BUK). The survey is endorsed and supported by the Federal Ministry of Health, the National Population Commission, the National Bureau of Statistics, and the State Ministries of Health. Overall direction and support is provided by the Bill & Melinda Gates Institute for Population and Reproductive Health at the Johns Hopkins Bloomberg School of Public Health through a grant by the Bill & Melinda Gates Foundation.

For more information on PMA2020 please visit http://www.pma2020.org



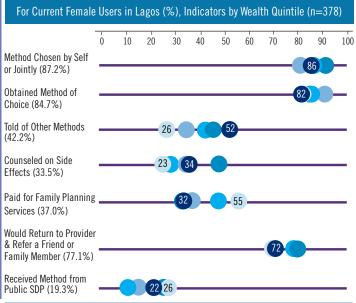






PMA2016/LAGOS-ROUND 3

INDICATORS FOR ACCESS, EQUITY, QUALITY AND CHOICE

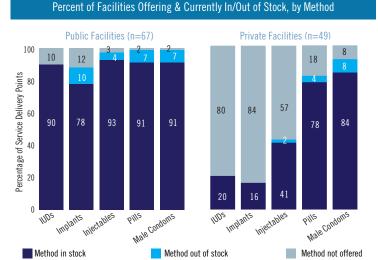




For Current Female Non-Users in Lagos (n=585)

Reasons Mentioned for Non-Use Among All Women Wanting to Delay the Next Birth 2 or More Years (%) Not Married 32.3 Perceived Not-at-Risk/Lack of Need 51.1 Method or Health-Related Concerns 24.9 Opposition to Use 12.1 Lack of Access/Knowledge 2.6 Other 10.8

Reproductive Health and Contraceptive Indicators	
	Total
Median Age at First Marriage (25-49 years)	25.0
Median Age at First Sex (15-49 years)	20.3
Median Age at First Contraceptive Use (15-49 years)	25.4
Median Age at First Birth (25-49 years)	24.7
Mean No. of Living Children at First Contraceptive Use (15-49 years)	1.6
Women Having First Birth by Age 18 (18-24 years) (%)	2.3
Received FP Info. from Provider in Last 12 Months (15-49 years) (%)	29.9
Exposed to FP Media in Last Few Months (15-49 years) (%)	73.8



	aceptive Methods, by Facility Typ	
Facility Type	3 or more methods	5 or more methods
Hospital (n=15)	100.0	93.3
Health Center (n=49)	100.0	91.8
Health Clinic (n=4)	25.0	25.0
Total	95.6	88.2

Percent of Public Facilities in Lagos Offering At Least 3 or At Least 5 Modern

Service Delivery Points in Lagos (n= 124; 68 public, 56 private)					
	Public	Private	Total		
Among All Service Delivery Points:					
Offering Family Planning (%)	98.5	87.5	93.5		
With Mobile Teams Visiting Facility in Last 6 Months (%)	39.7	3.6	23.4		
Supporting Community Health Workers (CHWs) From This Service Delivery Point (%)	19.1	1.8	11.3		
Among Service Delivery Points Offering Family Planning Services:					
Average Number of Days Per Week Family Planning is Offered	4.7	5.8	5.2		
Offering Female Sterilization (%)	7.5	8.2	7.8		
Offering Family Planning Counseling/Services to Adolescents (%)	73.1	44.9	61.2		
Charging Fees for Family Planning Services (%)	7.5	67.3	32.8		
Percent Integrating Family Planning into Their:					
Maternal Health Services (among all offering maternal health services)	100.0	84.6	97.3		
HIV Services (among all offering HIV services)	96.9	88.9	95.9		
Post-Abortion Services (among all offering post-abortion services)	100.0	90.9	97.0		

SAMPLE DESIGN

The PMA2016/Lagos-R3 survey used a two-stage cluster design. A sample of 52 enumeration areas (EAs) was drawn from the National Population Commission's master sampling frame. In each EA households and private health facilities were listed and mapped, with 40 households randomly selected. Households were surveyed and occupants enumerated. All eligible females age 15 to 49 were contacted and consented for interviews. The final completed sample included 1,727 households (91.3% response rate), 1,432 females (94.7% response rate) and 124 health facilities (93.9% response rate). Data collection was conducted between May and June 2016.





