

Photo: 2017 PMA2020, Shani Turke

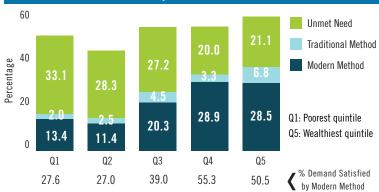
KEY FAMILY PLANNING INDICATORS

Select Family Planning Indicators Across Recent Surveys
All Women and Women in Union, Age 15-49

All Wolliell alla Wolliell III Ollioli, Age 13-43							
		und 1 Oct 2017	Round 2 July-August 2018				
	AII	In Union	All	In Union			
Contraceptive Prevalence Rate (%)							
All Methods	26.0	23.5	25.0	23.3			
Modern Methods	21.8	18.9	20.9	19.6			
Long Acting/Permanent	2.6	3.1	2.7	3.2			
Total Unmet Need (%)	25.1	32.7	21.5	26.5			
For Limiting	4.6	6.3	3.5	4.6			
For Spacing	20.6	26.3	17.9	21.8			
Total Demand	51.1	56.2	46.4	49.8			
Demand Satisfied by Modern Method (%)	42.7	33.7	44.9	39.5			

	Round 1 Sept-Oct 2017	Round 2 July-August 2018
Last Birth Unintended (%)*	39.2	34.9
Wanted Later	34.1	32.3

Current Use and Unmet Need Among Women in Union of Reproductive Age, by Wealth Tertile



PMA2020/CÔTE D'IVOIRE

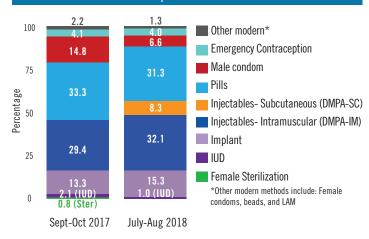
JULY-AUGUST 2018 (ROUND 2)

Performance Monitoring and Accountability 2020 (PMA2020) uses innovative mobile technology to support low-cost, rapid-turnaround surveys to monitor key indicators for family planning. The project is implemented by local universities and research organizations in 11 countries, deploying a cadre of female resident enumerators trained in mobile-assisted data collection.PMA2020/Côte d'Ivoire is led by the Institut National de la Statistique de la Côte d'Ivoire (INS-Côte d'Ivoire) and the Direction de Coordination du Programme National de Santé de la Mère et de l'Enfant (DC-PNSME) within the Ministry of Health. Overall direction and support is provided by the Bill & Melinda Gates Institute for Population and Reproductive Health at the Johns Hopkins Bloomberg School of Public Health though a grant from the Bill & Melinda Gates Foundation.

For more information, please visit http://www.pma2020.org

Unmet Need and Contraceptive Use, by Age (All Women) 100 Not Using Unmet Need 80 Traditional Short-acting Method Percentage 05 09 Long-acting Method 20 25 30 35 40 45 Age

Current Modern Method Mix Among Contraceptive Users in Union



Life Events by Age 18 (Women Age 18-24)





HAD FIRST SEX 70.1%





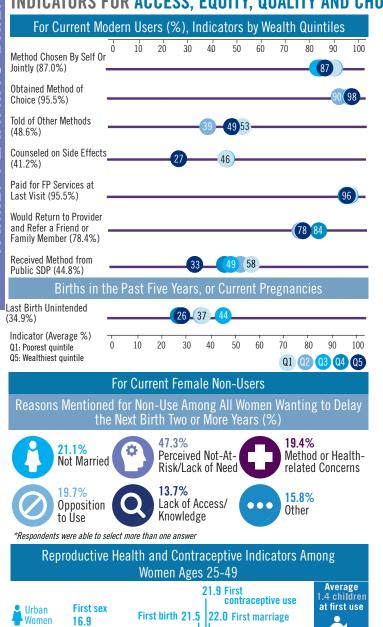






PMA2020/CÔTE D'IVOIRE (JULY-AUGUST 2018)

INDICATORS FOR ACCESS, EQUITY, QUALITY AND CHOICE



20.6 First birth

20.0

First

Marriage

Received FP Info. From Provider in Last 12 Months (%) (15-49 years)

of Interview (n=125, 114 Public, 11 Private)												
			Pub	lic					Priv	ate		
100		8.8 4.4	0.9 8.8		5.3 8.8				9.1		18.2	
80	47.4	8.8		58.8	7.0	40.4			18.2		9.1	45.5
Percentage S	7.0		00.4			13.2	90.9	72.7		100		18.2
40	2.6	78.1	90.4	18.4	78.9	3.5			72.7	100	72.7	10.2
20	43.0			22.8		43.0	9.1	9.1 18.2				36.4
0	מנו	iplants DMP	A-IM DMPA	,sc	Pills Male o	ondoms	IND	mplants DN	PA-IM DMP	, sc	Pills Male	condoms:
	no hist	tly in sto ory of sto past 3 m	ockout	hi	urrently istory of	in stock, but stockout in 3 months	t C	urrent st	cockout	N	ot offere	

Percent of Facilities Offering Family Planning with Methods in Stock on Day

Percent of All Public Facilities With at Least 3 or 5 Modern Contraceptive Methods, by Facility Type

Facility Type	3 or more methods	5 or more methods
Hospital	89.6	56.2
Health Center	74.2	28.8
Total	81.0	40.5

Service Delivery Points							
	Public	Private	Total				
Among All Service Delivery Points:							
Offering Family Planning (%)	98.3	57.9	92.6				
With Mobile Teams Visiting Facility In Last 6 Months (%)	17.2	0.0	14.8				
Supporting CHWs from this Service Delivery Point (%)	22.4	10.5	20.7				
Among Service Delivery Points Offering Family Planning Services:							
Average Number Of Days Per Week FP Is Offered	5.9	6.1	5.9				
Offering Female Sterilization (%)	2.6	0.0	2.4				
Offering FP Counseling/Services To Adolescents (%)	95.6	81.8	94.4				
Charging General User Fees For FP Services (%)	13.2	9.1	12.8				
Availability of Instruments or Supplies for Implant Insertion/Removal+ (%)	84.6	100.0	85.0				
Availability of Instruments or Supplies for IUDs++	85.0	100.0	85.2				

*Among SDPs that provide implants; includes: Clean Gloves, Antiseptic, Sterile Gauze Pad or Cotton Wool, Local Anesthetic, Sealed Implant Pack, Surgical Blade

SAMPLE DESIGN

16.1

First sex

First sex, first contraceptive use: 15-49 years First marriage, first birth: 25-49 years

Women Having First Birth by Age 18 (%) (18-24 years)

Exposed to FP Media in Last Few Months (%) (15-49 years)

Rural

Women

PMA2018/Côte d'Ivoire data provide representative estimates at the national and urban and rural level. A total of 73 enumerations areas (EAs) were selected by Côte d'Ivoire's National Statistics Institute, using probability proportional to size, from a sampling frame provided by the Fourth General Census of Population and Housing in 2014. Structures, households, and service delivery points (SDPs) were enumerated in each selected EA. Thirty-five households were selected randomly from each EA. All eligible women, aged 15 to 49, in the sampled households were contacted and consented for interviews. The SDP sample included three public SDPs that serve an EA and up to three private SDPs within the EA. Data collection occurred from July to August 2018. The final database included 2,425 household (98.1% response rate), 2,738 de facto women (98.1% response rate) and 135 SDPs (97.1% response rate), of which 116 are public.

Average

at first use

Total Rural Urban

36.7

28.1

49.1

25.1

First

26.9

23.6

58.9

contraceptive use

children

21.3

20.8

64.9







^{**}Among SDPs that provide IUDs; includes: Sponge-holding forceps, Speculums (large and medium), and Tenaculum