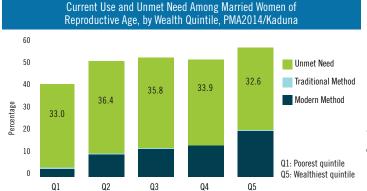


KEY FAMILY PLANNING INDICATORS

Select Family Planning Indicators Across Recent Surveys (Married and All Women, Age 15-49)				
	NDHS 2013, Kaduna		PMA2014/Kaduna	
	AII Women	Married Women	All Women	Married Women
Contraceptive Prevalence Rate (CPR)				
All Methods CPR	20.9	20.2	8.7	10.5
Modern Method Use mCPR	19.4	18.5	8.4	10.1
Long Acting CPR	4.0	4.8	1.8	2.1
Total Unmet Need*	5.5	5.8	28.2	34.4
For Limiting	1.2	1.6	6.0	7.4
For Spacing	4.3	4.2	22.2	27.1
Total Demand	26.4	26.0	36.9	44.9
Demand Satisfied by Modern Method	73.5	71.2	22.8	22.5

Fertility Indicators (All Women)			
	NDHS 2013, Kaduna	PMA2014/ Kaduna	
Total Fertility Rate	4.1	4.0	
Adolescent Birth Rate (per 1000, age 15-19)	107	141	
Recent Births Unintended* (%)	5.9	42.4	
Wanted Later	4.5	34.7	
Wanted No More	1.4	7.7	

^{*} Indicator measurement based on different questions posed in the DHS and PMA2020

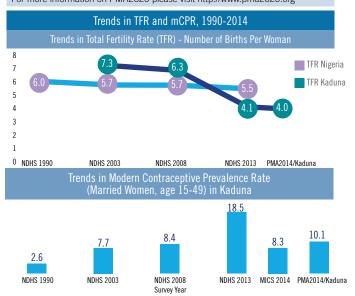


26.6%

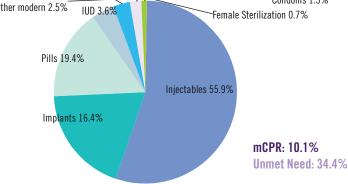
PMA2014/KADUNA

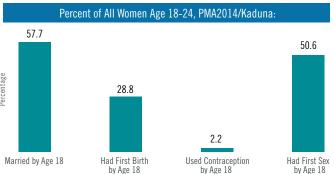
PERFORMANCE, MONITORING & ACCOUNTABILITY 2020

PMA2020 is a five-year project that uses innovative mobile technology to support low-cost, rapid-turnaround, nationally-representative surveys to monitor key indicators for family planning. The project is implemented by local university and research organizations in ten countries, deploying a cadre of female resident enumerators trained in mobile-assisted data collection. PMA2020/Nigeria, carried out in Lagos and Kaduna states in 2014, is led by the Centre for Population and Reproductive Health at the University of Ibadan (CPRH), the Centre for Research, Evaluation Resources and Development (CRERD), the Population and Reproductive Health Program (PRHP) at the Obafemi Awolowo University in Ile-Ife, and Bayero University Kano (BUK). The survey is endorsed and supported by the Federal Ministry of Health, the National Population Commission, the National Bureau of Statistics, and the Lagos and Kaduna State Ministries of Health. Overall direction and support is provided by the Bill & Melinda Gates Institute for Population and Reproductive Health at the Johns Hopkins Bloomberg School of Public Health through a grant by the Bill & Melinda Gates Foundation. For more information on PMA2020 please visit http://www.pma2020.org











8.5%



% Demand Satisfied

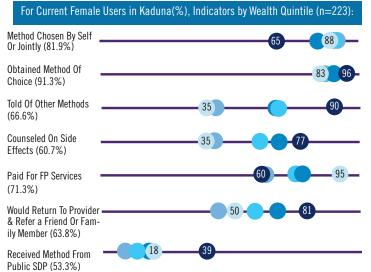
by Modern Method

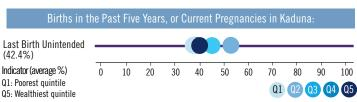
19.1%

23.4%

PMA2014/KADUNA

INDICATORS FOR ACCESS, EQUITY, QUALITY AND CHOICE





For Current Female Non-Users in Kaduna (n=1,177): Birth 2 Or More Years (%) Not Married 22.6 Perceived Not-At-Risk/Lack of Need 34.2 Method or Health-related Concerns 22.8 Opposition to Use 18.3 10.3 Lack of Access/Knowledge **Other** 16.3

For All Women of Reproductive Age, 15-49 in Kaduna:					
	Total	Rural	Urban		
Median Age at First Marriage (25 to 49 years)	17.2	16.7	18.1		
Median Age at First Sex (25 to 49 years)	16.3	16.0	17.1		
Median Age at First Contraceptive Use	24.1	23.6	24.5		
Median Age at First Birth (25 to 49 years)	19.7	19.2	20.1		
Mean No. Of Living Children at First Contraceptive Use	2.6	2.7	2.5		
Women Having First Birth by Age 18 (ages 18-24) (%)	28.8	33.8	22.0		
Received FP Info From Provider in Last 12 Months (%)	27.5	21.9	34.4		
Exposed to FP Media in Last Few Months (%)	65.8	57.2	76.3		

Public Facilities Private Facilities 100 10 25 Percentage of Service Delivery Points 32 8(51 49 98 96 6(88 66 4(55 2(Implants Injectables Male Condoms Injectables Male Condoms Pills IIDs Implants Pills

Method out of stock

Method not offered

Percent of Facilities in Kaduna Offering & Currently In/Out of Stock, by method

Percent of Public Facilities in Kaduna Offering at Least 3 or 5 Modern Contraceptive Methods, by Facility Type				
Facility Type	3 or more methods	5 or more methods		
Hospital (n=22)	90.9	77.3		
Health Center (n=41)	90.2	41.5		
Health Clinic (n=10)	20.0	10.0		
Maternity Center (n=2)	50.0	0.0		
Total	80.0	46.7		

Service Delivery Points in Kaduna (n= 140; 75 public, 65 private)				
	Public	Private	Total	
Among All Service Delivery Points:				
Offering Family Planning (%)	89.3	67.7	79.3	
With Mobile Teams Visiting Facility In Last 12 Months (%)	48.0	0.0	25.7	
Supporting CHWs From This Service Delivery Point (%)	41.3	12.5	38.6	
Among Service Delivery Points Offering Family Planning Services:				
Average Number Of Days Per Week Family Planning Is Offered	5.4	4.7	5.1	
Offering Female Sterilization (%)	13.4	0.0	8.1	
Offering Family Planning Counseling/Services To Adolescents (%)	43.3	25.0	36.0	
Charging Fees For Family Planning Services (%)	19.4	81.8	44.1	
Percent Integrating Family Planning Into Their:				
Maternal Health Services (among all offering maternal health services)	93.0	66.7	90.9	
HIV Services (among all offering HIV services)	93.4	100.0	94.4	
Post-Abortion Services (among all offering post-abortion services)	91.4	66.7	89.5	

SAMPLE DESIGN

The PMA2014/Nigeria survey in Kaduna used a two-stage cluster design with urban-rural as strata. A sample of 66 enumeration areas (EAs) was drawn from the National Population Commission's master sampling frame. In each EA households and private health facilities were listed and mapped, with 35 households randomly selected. Households were surveyed and occupants enumerated. All eligible females age 15 to 49 were contacted and consented for interviews. The final sample included 2,195 households, 2,573 females and 140 health facilities. Data collection was conducted between September and October 2014.







Method in stock





