

KEY FAMILY PLANNING INDICATORS

Select Family Planning Indicators Across Recent Surveys (All and Married Women, Age 15-49)

	Round 1 May-July 2016		Round 2 Mar-Apr 2017		Round 3 Apr-May 2018	
	All	Married	All	Married	AII	Married
Contraceptive Prevalence Rate						
All Methods	19.9	22.5	21.0	24.0	24.2	27.6
Modern Methods (mCPR)	14.9	16.3	14.7	16.1	17.6	19.0
Long Acting/Permanent	2.8	3.9	3.1	4.5	4.2	6.2
Total Unmet Need	20.4	27.0	19.0	25.4	16.6	22.6
For Limiting	5.7	8.1	5.6	7.9	4.5	6.5
For Spacing	14.7	18.9	13.5	17.5	12.1	16.2
Total Demand	40.2	49.5	40.0	49.4	40.8	50.2
Demand Satisfied by Modern Method (%)	37.1	33.0	36.8	32.6	43.1	37.9

Fertility Indicators (All Women) Round 1 May-July 2016 Mar-Apr 2017 Apr-May 2018 33.1 30.1 25.8 Last Birth Unintended (%) 24.5 22.4 Wanted Later 18.7 Wanted No More 8.6 7.8 7.1

Current Use and Unmet Need Among Married Women of Reproductive Age, by Wealth Quintile







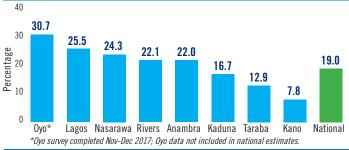
PMA2020/NIGERIA

APRIL-MAY 2018 (ROUND 3)

Performance Monitoring and Accountability 2020 (PMA2020) uses innovative mobile technology to support low-cost, rapid-turnaround surveys to monitor key indicators for family planning. The project is implemented by local universities and research organizations in 11 countries, deploying a cadre of female resident interviewers trained in mobile-assisted data collection. PMA2020/Nigeria is led by the Centre for Research, Evaluation Resources and Development (CRERD) and Bayero University Kano (BUK). Overall direction and support is provided by the Bill & Melinda Gates Institute for Population and Reproductive Health at the Johns Hopkins Bloomberg School of Public Health through a grant by the Bill & Melinda Gates Foundation.

For more information please visit http://www.pma2020.org

Modern Contraceptive Prevalence Rate (Married Women, Age 15-49)



Unmet Need and Contraceptive Use, by Age (All Women)

No Demand for Family Planning
Unmet Need

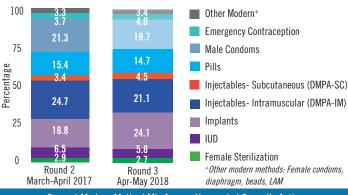
Traditional Methods

Short-acting Methods

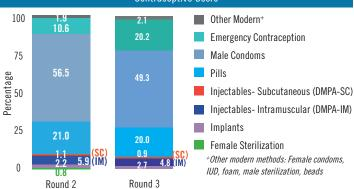
Long-acting Methods

Age

Current Modern Method Mix Among Married Contraceptive Users



Current Modern Method Mix Among Unmarried Sexually Active Contraceptive Users

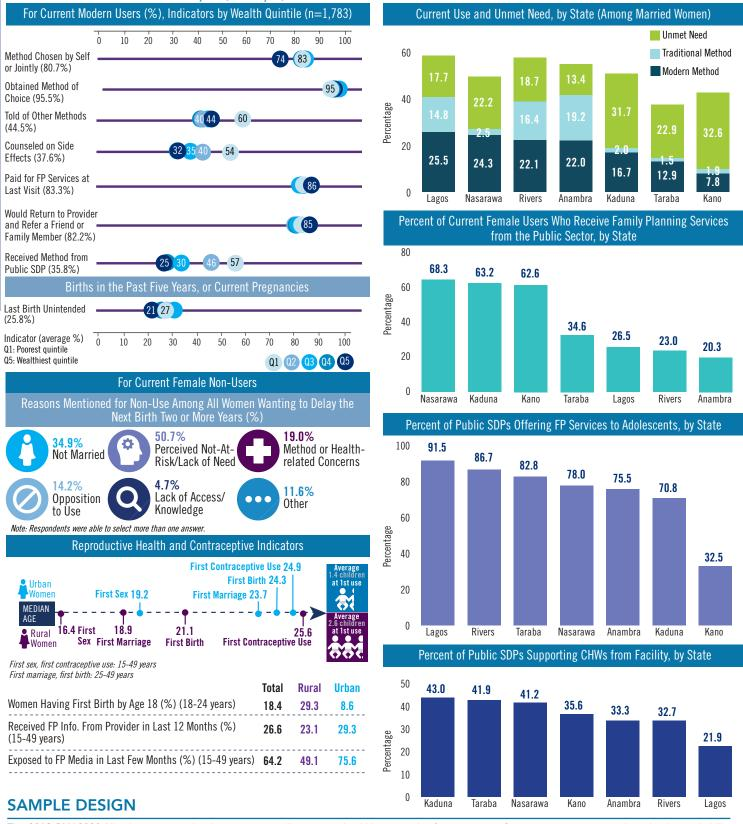


Apr-May 2018

March-April 2017

PMA2020/NIGERIA ROUND 3 (APRIL-MAY 2018)

INDICATORS FOR ACCESS, EQUITY, QUALITY AND CHOICE



The 2018 PMA2020 Nigeria survey used a three-stage sampling approach within a sample of seven states. One state per zone was selected using probability proportional to size from among each of Nigeria's six zones. The seventh state (Kaduna) was allocated to the northwest zone. A total of 302 clusters of enumeration areas (EAs) were drawn from the National Population Commission's master sampling frame. In each cluster of EAs, households and private health facilities were listed and mapped; 35 households (40 in Lagos) were selected per cluster of EAs. Households were surveyed and occupants enumerated. All eligible females age 15 to 49 were consented for interviews. The final completed sample included 10,070 households (97.5% response rate) and 11,106 de facto females (98.1% response rate). Data collection was conducted between April and May 2018. The data in this brief reflect weighted values.





